HARRIS COUNTY DEPARTMENT OF EDUCATION And HCDE PUBLIC FACILITY CORPORATION

Monthly Investment Report

At July 31, 2015 (unaudited)

Click below for a 1 minute Briefing

http://www.showme.com/sh/?h=uO0JhSa



MONTHLY INVESTMENT REPORT (unaudited) PURPOSE OF REPORT

State compliance with state law, HCDE policy and investment strategy.

Texas Government Code, Section 2256, Public Funds Investment Act; and

HCDE CDA (LEGAL) and CDA (LOCAL), Other Revenues: Investments

Describe investment position at report date.

HCDE Portfolio by Investment Type

PFC Portfolio by Investment Type

State account or fund for each investment asset.2

HCDE Investment Earnings Reports

PFC Investment Earnings Reports

State book and market value for each investment asset at beginning and end of the period [quarter].

HCDE Inventory Report

PFC Inventory Report

 Present a summary statement for each pooled fund group, including beginning market value; additions and changes to market value during the period [quarter]; and ending market value.

HCDE Inventory Report


PFC Inventory Report



MONTHLY INVESTMENT REPORT (unaudited) INVESTMENTS BY FUND BY TYPE at July 31, 2015

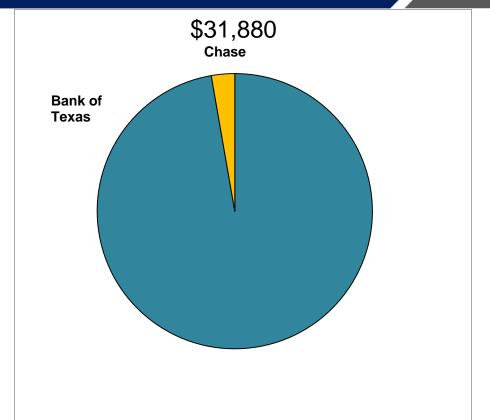
INVESTMENT TYPE	(a) GENERAL FUND	(b) RETIREMENT LEAVE FUND	(c) AGENCY FUNDS	(d) TOTAL HCDE (a) + (b) + (c)	(e) PUBLIC FACILITY CORP	(f) TOTAL FUNDS (d) + (e)	
Lone Star							
Investment Pool	\$ 502,438	-	-	\$ 502,438	\$ -	\$ 502,438	
TexPool							
Investment Pool	2,529,780	866,571	-	3,396,350	-	3,396,350	
TexSTAR							
Investment Pool	17,560,621	-	-	17,560,621	-	17,560,621	
Bank-Cash	8,676,413	-	38,897	8,715,310	31,880	8,747,190	
Totals:	\$ 29,269,252	\$ 866,571	\$ 38,897	\$ 30,174,720	\$ 31,880	\$ 30,206,600	

MONTHLY INVESTMENT REPORT (unaudited) HCDE Portfolio by Investment Type at July 31, 2015



HCDE						
INVESTMENT TYPE	AMT INVESTED	% OF TOTAL				
Bank Money Market Fund Sweep	\$8,715,310	29%				
Investment Pools	\$21,459,410	71%				

MONTHLY INVESTMENT REPORT (unaudited) HCDE Portfolio by Investment Type at July 31, 2015



HCDE PFC Reserves					
INVESTMENT TYPE	AMT INVESTED	% OF TOTAL			
Bank Money Market Fund Sweep	\$874	3%			
Bank of Texas Funds	31,006	97%			

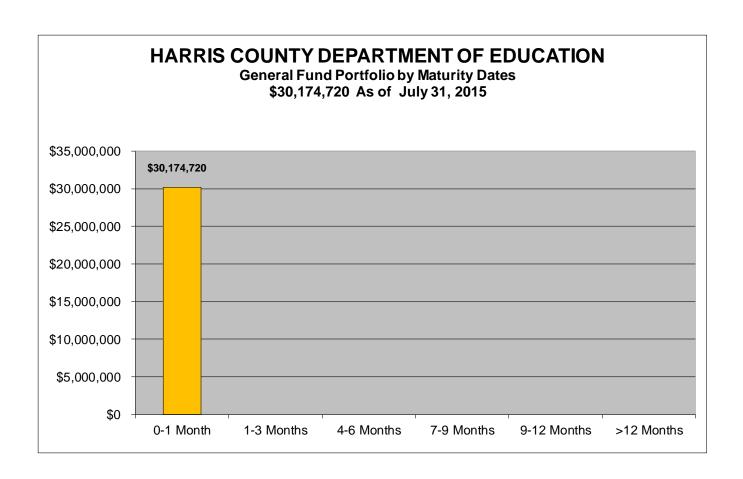
MONTHLY INVESTMENT REPORT (unaudited) Investment Portfolio Comparison

July 31, 2014 vs. July 31, 2015

	FY2014	FY2015	\$ CHANGE FROM A YEAR AGO *	% CHANGE FROM A YEAR AGO
HCDE:	<u>.</u>			
Lone Star Inv. Pool	\$502,151	\$502,438	\$287	0%
TexSTAR Inv. Pool	19,111,787	17,560,621	(1,551,165)	-8%
TexPool Inv. Pool	3,394,843	3,396,350	1,507	0%
Bank – Sweep & Checking	4,213,766	8,715,310	4,501,543	107%
Totals:	\$27,222,547	30,174,720	2,952,173	11%
H.C.D.E. PUBLIC FACILITY CORPORATION:	1,021,734	31,880	(989,854)	-97%
	\$28,244,280	\$30,206,600	\$ 1,962,319	7%

^{*} Note: This column is the comparison of the portfolio from one year ago to this year. The change represents the net additions, deletions, or withdrawals for the period.

MONTHLY INVESTMENT REPORT (unaudited)



MONTHLY INVESTMENT REPORT (unaudited) HCDE Portfolio by Investment Type at July 31, 2015

HCDE:	
Book value	\$ 30,174,720
Market Value	\$ 30,174,720
Unrealized Gain/(Loss)	\$ -
Fiscal Year-to-Date Earning, HCDE Funds	\$ 11,981
HCDE PFC:	
Book value	\$ 31,880
Market Value	\$ 31,880
Unrealized Gain/(Loss)	\$ -
Fiscal Year-to-Date Earning, HCDE Funds	\$ 17

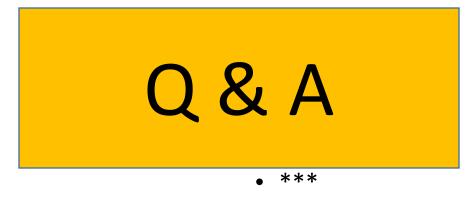
^{*} The loss will not be realized if HCDE holds investments until maturity.

MONTHLY INVESTMENT REPORT (unaudited) Summary Report at July 31, 2015

Beginning Book Value	\$ 31,098,897
Beginning Market Value	\$ 31.098.897
Beginning Weighted Average to	1 Dav
Ending Book Value	\$ 30,174,720
Ending Market Value	\$ 30,174,720
Earnings for Period	\$1,290
Change in Book Value	\$ (924,177)
Change in Market Value	\$ (924,177)
Ending Weighted Average to	1 Day
Maturity	
Period Average Yield	0.067%
Period Average Benchmark **	0.060%

MONTHLY INVESTMENT REPORT (unaudited) Investment Interest Rates and Yields Earned FY2013-14 Compared to FY2014-15

	BANK %		INV PO	OLS %	U S AGENCIES %		COMM PAPER %	
	FY14	FY15	FY14	FY15	FY14	FY15	FY14	FY15
SEP	.10	-	.0406	.0205	-	-	-	-
OCT	-	ı	.0407	.0305	-	-	-	-
NOV	-	ı	.0406	.0305	-	-	-	-
DEC	ı	ı	.0304	.0406	-	-	-	-
JAN		ı	.0304	.0506	-	-	-	-
FEB	-	-	.02803	.0205	-	-	-	-
MAR	•	-	.0304	.0507	-	-	-	-
APR	-	-	.0204	.0507	-	-	-	-
MAY	-	ı	.0204	.0607	-	1	-	-
JUN	1	-	.0305	.0607	-	-	-	-
JUL	-	-	.0305	.0608	-	-	-	-
AUG	-	-	.0305	-	-	-	-	-



- I certify that the foregoing information is true and accurate to the best of my knowledge.
 - /s/ Jesus Amezcua, Ph.D., CPA, RTSBA Assistant Superintendent
 - /s/ Rosa Maria Torres, RTSBA, Chief Accounting Officer
 - /s/ Teresa Coronado, MBA, RTSBA, Budget Analyst

